



# **UniversalTAP**<sup>TM</sup>: 10G Modular Aggregator

10G | 1U Chassis | Aggregation, Breakout, Regen and Bypass



Network test access points (TAPs) are hardware tools that allow you to access and monitor your network. TAPs are purpose-built hardware devices that let you see every bit, byte and packet.®

Aggregator TAPs are used to capture 100% full duplex traffic that can then be sent to multiple monitoring appliances to analyze your network.

The Universal functionality on this TAP supports aggregation, regeneration/SPAN, tap 'breakout' and bypass modes, allowing you to fully deploy and manage your monitoring and security appliances and guarantee network uptime.

### Key Features •

- UniversalTAPs are fully configurable and support aggregation, breakout, regeneration/ SPAN, bypass modes.
- Securely TAP a 10G circuit and convert to SR, LR and ER.
- · Monitor four inline appliances with fail over assurance.
- 1U chassis system supports up to 4 TAPs.
- · Configure and manage remotely or locally.
- · Hot swappable TAP modules.

Network Flow •

#### · Supports jumbo frames, packet injection, link failure propagation (LFP).

· Breakout Mode: Heartbeat packets are sent out of each monitoring port. If the heartbeat packets are not received from either direction then Bypass mode takes effect. Heartbeat packets are never sent on the live network.

- 100% secure and invisible; no IP address, no MAC address; cannot be hacked.
- · Made, tested and certified in USA.



Media conversion for fiber, SR, LR, and ER.

Breakout mode: Use for full utilization to capture 100% traffic.

> Aggregation mode: Capture 100% full duplex traffic for multiple monitoring appliances.

Regeneration/SPAN mode: Replicate network traffic up to three ports.

> Bypass mode: Monitors the health of inline appliances and bypasses the inline applicance if it goes offline for any reason.

#### **SOLUTIONS:**

10G Aggregator TAPs are ideal for:



#### Competitive Edge 🔘

• Universal TAPs support breakout, aggregation, regeneration/SPAN, bypass modes.

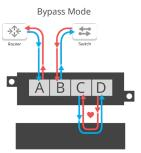
Convert 10G fiber media.

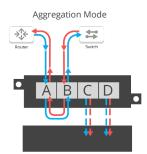
• Tested and Certified

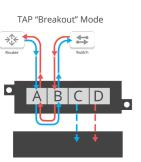


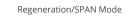
#### **Have Questions?**

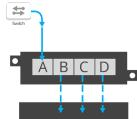












# **UniversalTAP**<sup>™</sup>: 10G Modular Aggregator

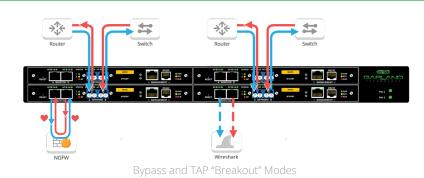
## 10G | 1U Chassis | Aggregation, Breakout, Regen and Bypass

				Chassis S	ystem			
Model #	Description							
M10G1ACv2	10G-1U Chassis System: Supports up to 4 modular Bypass TAPs. Dual internal AC power supplies. Voltage: 90 - 264 Volts							
M10G1DCv2	10G-1U Chassis System: Supports up to 4 modular Bypass TAPs. Dual internal DC power supplies. Voltage: 36 - 75 Volts							
Model #	Network Speed	Bypass TAP Module	Mec Network	dia Monitor	Modes		Specifications	
M10GMSBPv2	10G	SR Multi- mode Fiber	2 SR Multi- mode, LC-Fiber	2 SFP+ Cages	Breakout	Х	Output Transmit Power	Typical: -2.6dBm Minimum, -3dBm
					Aggregation	Х	Optical Receive Sensitivity	Typical: -14.6dBm Maximum: 11.1dBm
					Regeneration/ SPAN	Х	Insertion Loss (Normal or Bypass Modes)	Typical: 0.8dB Maximum: 1.9dB
					Bypass	Х	Fiber Distance*	137m at 62.5 um*
							MTBF	>150,000 hours
M10GSSBPv2	10G	LR Single mode Fiber	2 LR Single mode LC-Fiber	2 SFP+ Cages	Breakout	Х	Output Transmit Power	Typical: -2.6dBm Minimum: -3dBm
					Aggregation	Х	Optical Receive Sensitivity	Typical: -14.6 dBm Maximum: -11.1dBm
					Regeneration/ SPAN	Х	Insertion Loss (Normal or Bypass Modes)	Typical:1.2dB Maximum:1.6dB
					Bypass	Х	Fiber Distance*	5000m at 9 um*
							MTBF	>150,000 hours
M10GESBPv2	10G	ER Single mode Fiber	2 ER Single mode LC-Fiber	2 SFP+ Cages	Breakout	Х	Output Transmit Power	Typical: -2.6dBm Minimum: -3dBm
					Aggregation	Х	Optical Receive Sensitivity	Typical: -14.6 dBm Maximum: -11.1dBm
					Regeneration/ SPAN	Х	Insertion Loss (Normal or Bypass Modes)	Typical:1.2dB Maximum:1.6dB
					Bypass	Х	Fiber Distance*	20000m at 9 um*
*Theoretical distance - defined as half a distance as stated by the IEEE 802.3 standard.							MTBF	>150,000 hours

#### Additional Chassis Specifications

Power Consumption: 160w (for 4 TAPs) Operating Temp.: 0C to -50C / +32F to +122F **Operating Humidity:** 90% non-condensing **Chassis Dimensions** (HxWxD): 1.75" x 17.50" x 13.50" (44.45 mm x 444.5mm x 342.9mm)

#### Use Cases





This document is for informational purposes only. The information in this document, believed by Garland Technology to be accurate as of the date of publication, is subject to change without notice. Garland Technology assumes no responsibility for any errors or omissions in this document and shall have no obligation to you as a result of having made this document available to you or based upon the information it contains. ©2018 Garland Technology LLC. All Rights Reserved